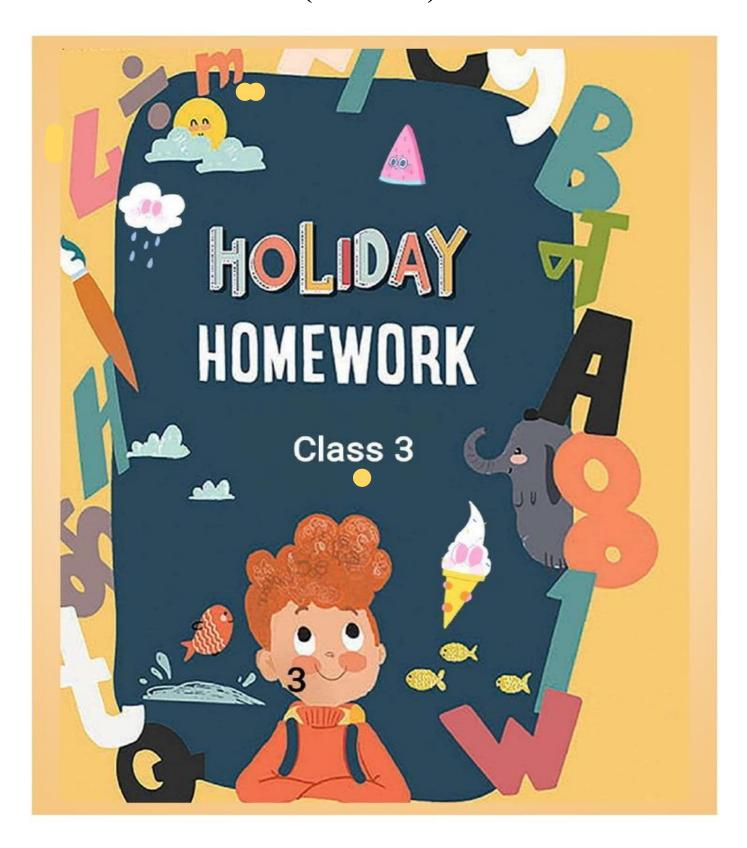


(2024-2025)



HURRAY! IT'S TIME FOR FUN AND PLAY! IT'S TIME FOR HOLIDAYS!!

GUIDELINES FOR STUDENTS:-

- > Appreciate Nature Go for a walk in a park or garden with your family and friends.
- ➤ Good manners are the key Respect your parents, grandparents and all elders. Never hesitate to use three magical words --- Sorry, Please and Thank you.
- > Stay Fit, Stay Healthy Play your favourite games / sport regularly . Learn about our Heritage Find some time to visit museums and
- > monuments. Read about them.
- > Save Nature Contribute to save our precious environment. Minimize the
- > wastage of resources like water, fuel and electricity.

Must do:-

- > Eat healthy food and drink lots of water & fresh juices. Read every day. Watch less of T.V.
- > Revise all the work done in class before holidays, Instructions for students:
- > Do your homework neatly, on your own but under your parents' guidance.
- > Learn and revise all the work done in the class.
- ➤ Make your own time table for summer vacations.
- > Before going to bed at night, plan your tasks for the next day.

Guidelines for the parents:

- > Spend some quality time with your kids. Have at least one time meal with them. Play any indoor or outdoor game with them. Take them to the park and share your childhood experiences with them.
- > Encourage your child to go out in evening rather than sitting in front of electronic gadgets all day.
- > Encourage your child to cultivate the reading habit. Get some good story books of their choice to read.
- > Involve your child in some household chores like laying the table, watering the plants, arranging books and clothes etc as such type of activities will help them to become more confident and responsible.

ENGLISH

- > Integrated Activity- Prepare a tribal mask of Arunachal Pradesh by using paper and waste material.
- > CBSE expression series- (Paragraph writing or Painting)
 - Topics 1. My experience at Mela/haat in my village/town/city.

Or

2. I learn things when I play.

Choose a topic and Write a paragraph (150 words) or painting on an A4/A3 sheet. (Compulsory for all)

Prepare a presentation to speak on any one of the topics:
How I spent my holidays

Or

Poem for your Grandparents.

https://youtu.be/U-SNgAEPrxo?si=ACTQHtfou0GT3jss (For your reference)

- ➤ Prepare a project on types of Nouns. (Students with EVEN Roll no.) https://youtu.be/FYnGl pzcoU?si=ajqg7qTr5tIE95Mq (For your reference)
- ➤ Prepare a project on types of collective Nouns (**Students with ODD Roll no.**) https://youtu.be/SzZcHHliSqA?si=e6sIJdpYlRT0anwA (For your reference)
- ➤ Read one article from a newspaper / story book and L 3 and 4 of MCB to boost your vocabulary and enhance your reading competency.
- Practice cursive writing Daily write one page. (20 pages)

HINDI

- अरुणाचल प्रदेश के विभिन्न त्योहारों के चित्र A4 शीट पर चिपकाएँ व उनके नाम लिखिए।
- सार्थक व निरर्थक शब्दों की सूची A4 शीट पर बनाइए।
- > संज्ञा शब्दों को A3 शीट पर विभिन्न आकृतियों की सहायता से दर्शाएँ।
- प्रतिदिन पठन व लेखन अभ्यास करें।



SCIENCE

- > Collect few dry fallen leaves from your garden and make five interesting patterns of animal, plants, birds, etc on A4 sheet.
- ➤ For reference kindly click on this link. Leaves art | Craft idea from leaves
- > Collect 5 pictures each of carnivores, omnivores, herbivores and scavengers found in Arunachal Pradesh and write a few lines about the same on A4 size sheet.
- > Click a picture of yours in yoga posture that helps in digestion (example Vajrasana) and paste it in your notebook.
- > IMPORTANT: Go through all the chapters thoroughly, including book and notebook work.

COMPUTER


> Be creative and using your own imagination draw a Forest scene or Hot air ballon Scenery using Tux Paint, the sample image is provided.



MATHS

- Q1 Do the questions given in (Unit- I Review) in your maths book only.
- O2 Learn and write tables from 2 to 15 on a A-4 size sheet.
- Q3 Draw the following on a A-4 size sheet by using horizontal (sleeping) lines, vertical (standing) lines, slanting lines and curved lines only. (Small sticks can also be used for lines.)

A rangoli design / a bird / an animal / a hut / a boat



Q4 ACTIVITY –Trees play an important role in our life. Count the different types of trees in your neighbourhood and complete the table given below-

Name of the tree	Number of trees	Hindu-Arabic number	Roman numeral

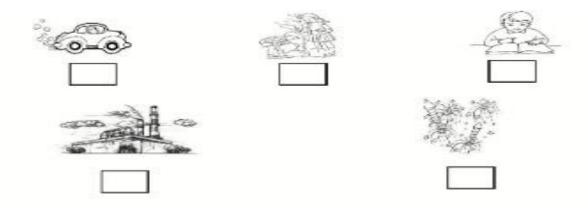
SOCIAL STUDIES

1(a) wind	(b) breeze	(c) storm (d) water
2 a) stone	(b) balloon	(c) football	(d) tyre
3 a) lakes	(b) well	(c) hand pu	mp (d) sea
4 a) reading	(b) cooking	(c) hathing	(d) drinkin

B. Fill in the blanks with a correct option:

Filtering, Rain, 21%, Breeze, Boiling, World Water Day				
(a) Wind that blows gently is called				
(b) Our atmosphere contains onlyoxygen.				
(c) is the main source of water on earth.				
(d) Tap water can be cleaned by and				
(e) 22 nd march is celebrated as				

• C. Put $(\sqrt{\ })$ on the activities that pollute air.

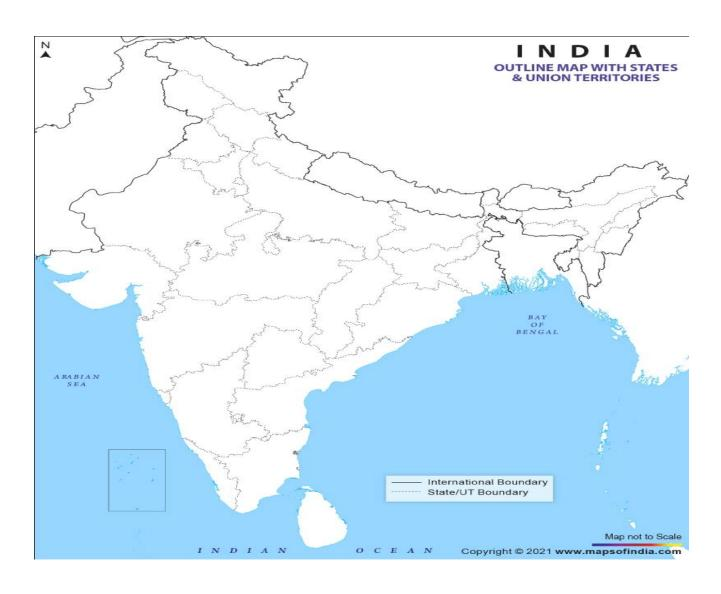


D. Give one word answers.

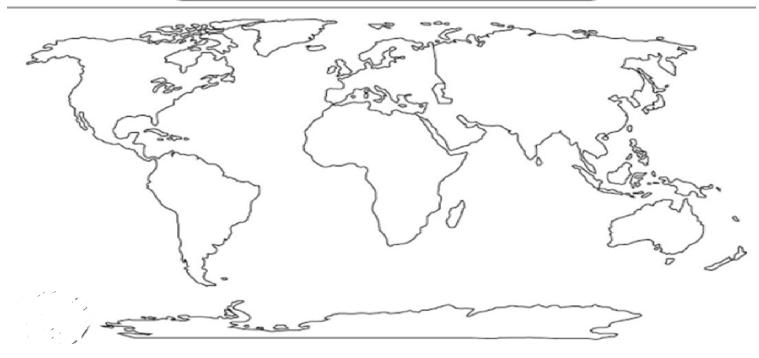
- a) What is the process of heating water to kill germs and purify called?
- b) People obtain groundwater from _____
- c) The natural source of pure water is _____
- d) Which form of water is water vapour?
- > Art Integrated Activity Paste pictures of any five monuments of Arunachal Pradesh on A3. and write 2 lines for each.

> Map Activity

- 1. Mark states and capital on a political map of India from page no. 40.
 - 1. Andhra Pradesh
 - 2. Arunachal Pradesh
 - 3. Assam
 - 4. Bihar
 - 5. Chattisgarh

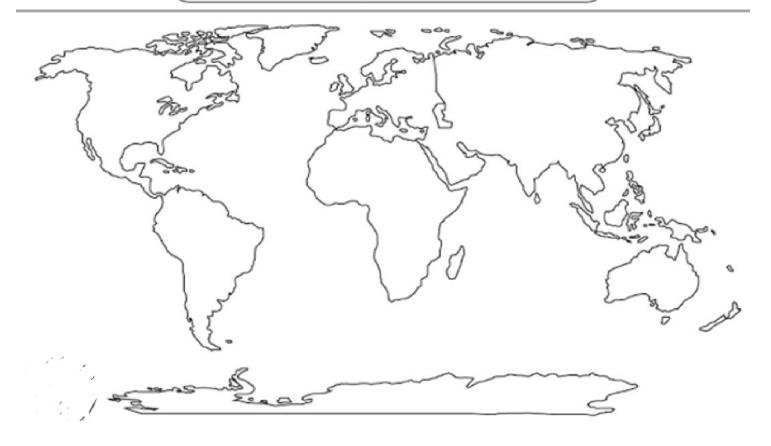


World Map Worksheet



3. Mark seven continents.

World Map Worksheet



4. Write the Capital of these states.

1	Andhra Pradesh
2	Arunachal Pradesh
3	Assam
4	Bihar
5	Chhattisgarh
6	Goa
7	Gujarat
8	Haryana
9	Himachal Pradesh
10	Jharkhand
11	Karnataka
12	Kerala
13	Madhya Pradesh
14	Maharashtra
15	Manipur
16	Meghalaya
17	Mizoram
18	Nagaland
19	Odisha
20	Punjab
21	Rajasthan
22	Sikkim
23	Tamil Nadu
24	Telangana
25	Tripura
26	Uttar Pradesh
27	Uttarakhand
28	West Bengal